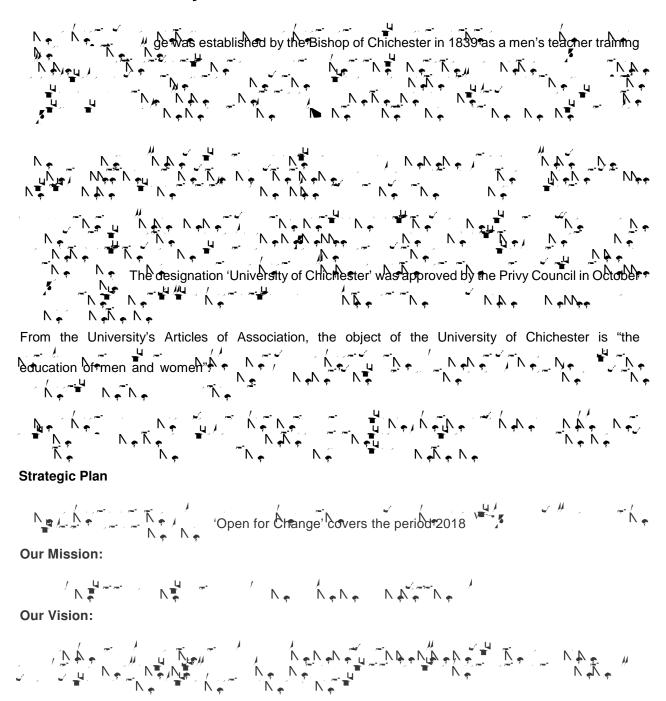
### The University of Chichester Annual Report and Financial Statements for the year ended 31 July 2019

#### Contents

	Pages
About the University of Chichester	1
Directors, Governors and Advisers	4
Strategic report	7
Corporate governance and internal controls statement	18
Statement of the responsibilities of the Board of Governors	26
Independent Auditor's report	28
Consolidated and University statement of comprehensive income and expenditure	31
Consolidated and University statement of changes in reserves	32
Consolidated and University balance sheet	33
Consolidated statement of cash flows	34
Notes to the accounts	35

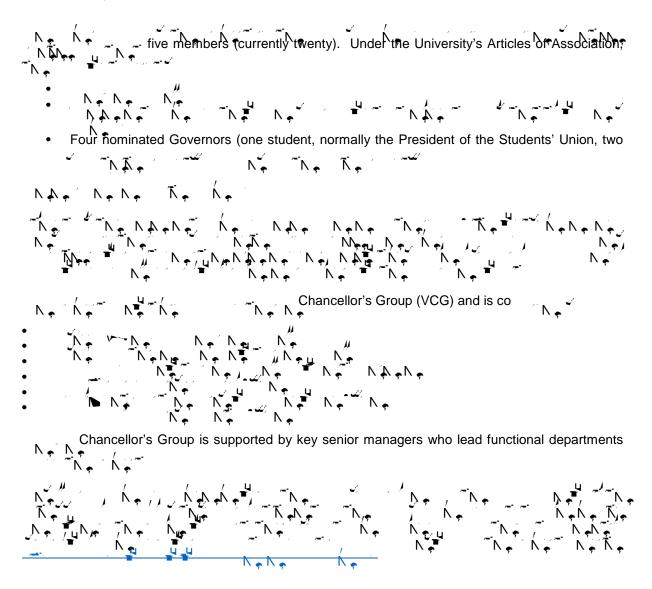
## The University of Chichester About the University of Chichester




# The University of Chichester About the University of Chichester



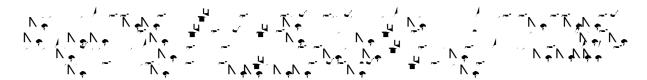
## The University of Chichester Directors, Governors and Advisers



# **The University of Chichester Directors, Governors and Advisers**



**Operating and Financial Review** 



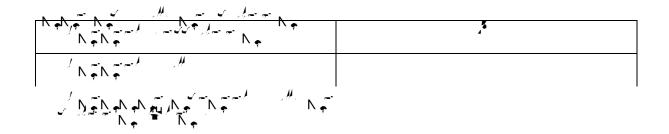
### The University of Chichester

Strategic report for the year ended 31 July 2019



Value for Money and University Impact







#### Effective use of the Estate



#### **Environmental Sustainability**



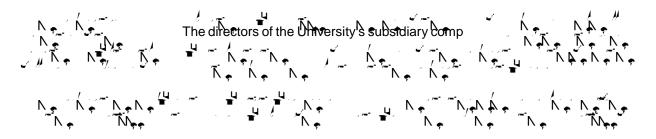
#### **Regional Regeneration**

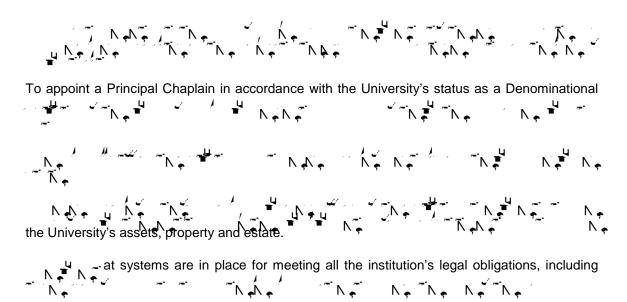


a)


### **The University of Chichester**

#### Constitution



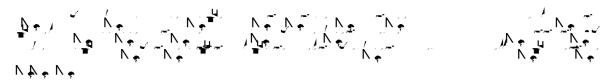


#### **Composition of the Board of Governors**




•

Going concern and Sustainability Reporting




**Awareness of Relevant Audit Information** 



### The University of Chichester Statement of responsibilities of the Board of Governors

### **The University of Chichester**

#### Statement of responsibilities of the Board of Governors



# The University of Chichester Independent Auditor's report


#### Opinion

We have audited the financial statements of the University of Chichester ("the University") and its (the 'Group') for the year ended 31 July 2019

# The University of Chichester Independent Auditor's report

## The University of Chichester Independent Auditor's report

#### Auditor's responsibilities for the audit of the financial statements



### The University of Chichester

## Consolidated and University statement of comprehensive income and expenditure for the year ended 31 July 2019

		201	9		
	⊼ • Co	nsolidated £'000	University £'000	, K.	/ K 🛫 🖰
Income					
With Not the second		39,901	39,901		
		3,702	3,702	, <b>5</b>	
41		1,307 10,576	63 10,724	4	
~, N + N +	,5	10,576	10,724		
N. N. N.	1	30	895	,5	
Total income	<u> </u>	55,522	55,291	.5	<b>,</b> \$
Expenditure					
and a second		34,498	34,498	, <b>5</b> ,5	, <b>s</b> , <b>s</b>
· ····································		17,219	16,997		
\ \ \ \ \ \ \ \ \ \ \ \ \ \ \ \ \ \ \		5,266	5,246	_	
		2,345	2,345	,5	1
Total expenditure	_	59,328	59,086	.5	,\$ , ,\$
Deficit before other gains losses		(3,806)	(3,795)	(2,580)	(2,562
		421	421	<b>,5</b>	.1
Deficit for the year		(3,385)	(3,374)		-
#	<b>,</b> \$	(1,608)	(1,608)		
Total comprehensive income for the year	_	(4,994)	(4,982)		-
		(37)	(37)		
		(4,870)	(4,858)		
		(87)	(87)		-
		(4,994)	(4,982)		

### The University of Chichester Consolidated and University statement of changes in reserves for

# The University of Chichester Consolidated and University Balance Sheet

Company number 04740553  $\tilde{\kappa}_{ullet}$ 


### The University of Chichester

Consolidated statement of cash flows for the year ended 31 July 2019

∑, 2019 £'000

Cash flow from operating activities

4 Accounting for retirement benefits




5 Employment benefits

6 Finance leases

7 Operating leases


8 Foreign currency



9 Fixed assets

9 Fixed assets (continued)

Land and buildings



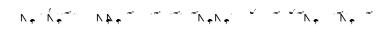
Equipment



14 Financial liabilities

15 Enhanced pensions

16 Taxation



The University's subsidiaries are liable to Corporation Tax in the same way as any other commercial organisation.

17 Reserves

	Consolidated £'000	University £'000	. , , ,	, <u>k</u> . , <del>~</del>
1 Tuition fees and education contracts				
"" N	37,668 1,182	37,668 1,182		

# **The University of Chichester**

7 Staff costs continued

Key management personnel

2019 £'000


2019 Consolidated £'000

10 Other operating expenditure (continued)

# **The University of Chichester**

# Notes to the accounts for the year ended 31 July 2019

	201 Consolidated £	9 University £	, , , , , , , , , , , , , , , , , , ,	/ <u>/</u> ~
12 Non-Current Investments	-	-		
No No		2		
	N. J.	N. N N.	N, T, T,	N+ /N+ /
NAT NA	J# .		2019 °£'000	7
N. N.			(10) 852	
	<b>7</b> 2019	9	•	
13 Trade and other receivables	Consolidated £'000	University £'000	\(\bar{\chi}\)_+	\ <del>,</del> ~
يدريو الإرسادي				
- , - N + N + N + N + N + N + N + N + N + N	1,222 2,242	1,099 2,195	<b>,</b> 5	
N, N,	2,242 214	2,193		
	-	1,274		
	93 3	93 3	,5	,5
	3,774	4,878		-
			5	
	- 221	- 221		
	3,995	5,099		,5
14 Creditors : amounts falling due within one year				
	1,836	1,836		
N	317	317	,5	,5
N <sub>p</sub> L N <sub>p</sub>	1,112 573	1,110 573		
	3,178	2,825	<b>,</b> \$	,5
	987	987	-	
NAA NA NA	1,386 188	1,237 188	,5	
* · · · · · · · · · · · · · · · · · · ·	100	100		
	9,577	9,074		
15 Creditors : amounts falling due after more than one year				
, <del>,</del> , , , , , , , , , , , , , , , , ,	26,704	26,704		
	29,429	29,429		
	21,557	21,557	,5	,5
N.	563	563	. 1	. A <sup>c</sup>
	78,253	78,253		,5



17

### The University of Chichester

#### Notes to the accounts for the year ended 31 July 2019

		At 1 August 2018	Cash Flows	At 31 July 2019
		£,000	£'000	£,000
Consolidated				5,408
· Note that				,
University		4,944	464	5,408
N. N.				3,831
I( • I( •		4,321	(490)	3,831
		4,021	(430)	0,001
1 Financial instruments	00:	10		
	20 <sup>.</sup> Consolidated £'000	University £'000	, V	/ K -
Financial assets	7,781	7,315		-
Financial liabilities				
N. N. T. T.	28,574	28,574		. 4
	~ N,N,~ N,N		N	¥ ~ .
and the state of t				
2 Capital and other commitments	الله به به ·			
	\ <b>/=</b> •			
1V <del>-p-p</del>	20	19		
		19 University £'000	, K.	\ <del>\ _</del> -
	20 Consolidated £'000	University £'000	* ₹+	\ \ \ \ \ \ \ \ \ \ \ \ \ \ \ \ \ \ \
	20 Consolidated £'000	University £'000		\*~
	20 Consolidated £'000	University £'000	Λ.	\(\lambda_{\phi}^{\sigma}\)
	20 <sup>1</sup> Consolidated £'000 147 270	University £'000 147 270	<b>₹</b>	\ <del>*</del>
	20° Consolidated £'000  147 270  417	University £'000 147 270 417		\ <del>*</del>
Lease obligations	20° Consolidated £'000  147 270  417	University £'000  147 270  417	<u>.</u>	/ · · · ·
Lease obligations	20° Consolidated £'000  147 270  417  Land and	University £'000  147 270  417		\ <b>,</b> ~~
Lease obligations	20° Consolidated £'000  147 270  417	University £'000  147 270  417	<u>.</u>	\(\lambda_{\sigma}^{\sigma}\)
3 Lease obligations	Consolidated £'000  147 270  417  Land and Buildings	University £'000  147 270  417  2019 Other leases	ر بر بر Total	<b>K</b>
3 Lease obligations  Future minimum lease payments due:	Consolidated £'000  147 270  417  Land and Buildings	University £'000  147 270  417  2019 Other leases	ر بر بر Total	
23 Lease obligations  Future minimum lease payments due:	20° Consolidated £'000  147 270  417  Land and Buildings £'000  560 2,240	University £'000  147 270  417  2019 Other leases £'000  942 2,969	Total £'000 1,502 5,209	
3 Lease obligations  Future minimum lease payments due:	20° Consolidated £'000  147 270  417  Land and Buildings £'000	University £'000  147 270  417  2019 Other leases £'000	Total £'000	, , , , , , , , , , , , , , , , , , ,

#### 24 Events after the reporting period


Total lease payments due

10,687

4,076

14,763

25 Pension schemes



25 Pension schemes (continued)

25 Pension schemes (continued)		
	2019 £'000	£'000
	(3,930)	
	(93)	
	3,521 (23) (5,027)	,s ,s
	(1,529)	
Movement in net defined benefit liability during the year	(2,245)	
	(3,930) 1,78576)	

29 Catering contract

Consolidated University